

Let's Get Started!

PRODUCT REFERENCE GUIDE







CONTENTS

- **4** The Advisar Door System
- **14** Glass Options at a Glance
- 20 Clear & Textured
- **30** Decorative
- 54 Mini Blinds
- **58** Hardware

The Advisar Advantage

Ready to start your next project? Browse this book for our product selection options, and visit our website for even more inspiration.

Your Advisar contractor will place your order and install your door, in a fraction of the time of traditional suppliers.

Easy. Fast. Simple.

Because whatever your style, complicated isn't part of it.





The Advisar Door System

GET TO KNOW YOUR DOOR.

A Gorgeous Entryway Made Just for You.

Ready to get started? Great! Now it's time to find out what makes up an Advisar door. But first, we'll give you the low down on how easy it is to select your perfect door.

Your doors make the first impression. They have a huge impact on your home's exterior and interior design. So why would you settle for boring and uninspiring when you can have beautiful and customized entryways — statement doors created just for you.

At Advisar, we offer complete, high-performance door systems crafted with important details that separate our products from the other guys. We don't settle for standard. When you rely on us, you can rest assured knowing that you'll receive the highest quality doors complete with precision finishes, top-of-the-line hardware and essential security features.

Discover the Advisar difference today.

Door Style: Cheyenne ½ Lite Color: Rustic Cypress Glass: Chord

lardware: Arts and Crafts with Hammered Half Knob in Satin Nickel







HIGH-PERFORMANCE DOOR SYSTEM

Engineered, weather-resistant construction

We deliver complete door systems. Every door is prehung in a high-performance frame that's engineered with advanced composite materials that, unlike pine, resist damage from rot and weather. Plus, our engineered sills block out air and water. Believe it or not, many others don't. As a result, you get a door with greater strength and less maintenance than traditional wood.

SQUARE EDGE VS. PROUD EDGE

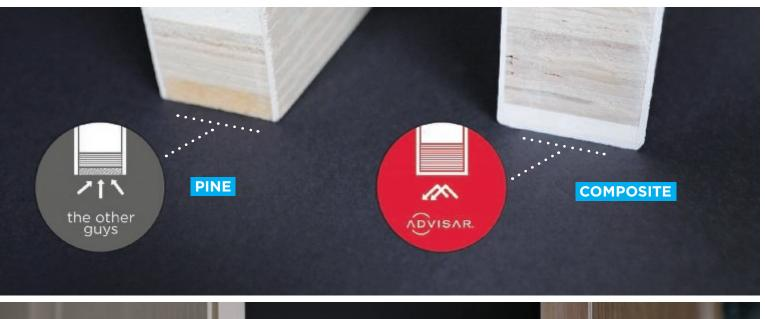
Crafted to evoke the look of real wood


Other door manufacturers may build their products with a protruding proud edge and right away, you can tell it's not a real wood door. We don't do that. All of our doors are manufactured with smooth, square edges to evoke the look of real, solid wood.

PERFECTION DOWN TO THE SMALLEST FEATURE

Coordinated weather stripping colors that match, not clash

We put care and attention into every part of your door, ensuring that you're getting a masterfully designed entry way. For example, we let you pick your weather stripping color. Others might pick white as the standard, but with a black door, that just won't cut it.







UNMATCHED CONSISTENCY AND PRECISION

Make an impact the moment someone steps up to your entryway with exceptional aesthetic details that you simply won't find on stock doors. Our factory finishing techniques ensure a smooth, consistent look — every order, every time. Painting doors on the jobsite can lead to errors or damage. We avoid these issues by taking care of the finishing process so your contractor can focus on installing your new door.

Amelia Shores stain



AUTHENTIC WOODGRAIN TEXTURE

It's something you see, not feel

We apply all of our stains by hand to give an authentic wood appearance that's smooth to the touch like real wood. Other door manufacturers think a textured surface is acceptable, but when you look at real wood, you don't feel a woodgrain texture, you see it

FACTORY-FINISHED PAINT & STAIN COLOR OPTIONS


Expertly applied for the highest aesthetics

All of our doors arrive factory-finished in your choice of popular paint or stain color under factory-controlled conditions. Our state-of-the-art equipment, expert finishing techniques and baked-in seal help provide excellent consistency and durability, every time.



Ask your Advisar contractor about our paint and stain color cards. True stained wood grains help you better envision your beautiful new door system.











ENERGY EFFICIENT GLASS

Premium designs packed with performance

Make a statement with one of our stunning decorative glass designs, which are available in low-e. That has a direct benefit on your home's energy efficiency by reducing heat flow and air leakage.



SEAMLESS GLASS FRAME

Smooth, plug-free design

Our Silhouette™ seamless glass frame adds an extra touch of elegance with its plug-free design that secures the glass internally. Say goodbye to unsightly fasteners or screw holes and hello to uninterrupted beauty. The exclusive frame design artfully conceals the fastening system for a seamless architectural appearance.

FINISHED-TO-MATCH HARDWARE

The look that's just right

Your selected hardware and locksets are beautifully finished to match and preinstalled for superior ease, quality and appearance. Hardware is sourced from leading brands and includes electronic lockset and three-point security locking hardware options.

HIGHLY ENGINEERED PROTECTIVE PACKAGING

Doors delivered damage-free

With traditional door packaging, it's not uncommon for products to arrive damaged. That's unacceptable. So we invested in a new kind of packaging—highly engineered from top to bottom to protect our door systems from damage and you from frustration and delays.

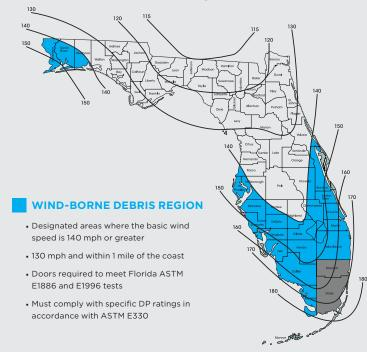


For Your Protection


IMPACT-RATED DOORS AND GLASS

Advisar systems are available with impact-rated doors and glass that meet high-wind and coastal region codes.* Protect your entryway from extreme weather by telling your contractor to include this upgrade.

Hurricane Prone Regions



* All impact glass has been tested for structural integrity and meets the requirements of Wind Born Debris testing.

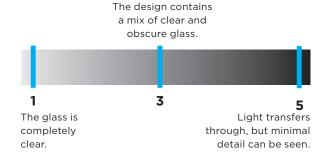


YOUR GUIDE TO GLASS

GLASS OPACITY (AND WHY IT MATTERS)

When it comes to doors and privacy, the glass you use matters.

Some glass styles you can see through easily, and some are harder to do so at a distance. We offer a variety of options that let you determine how much privacy you want, or don't want — and are available in a privacy rating from 1-5. The choice is yours.



LIP LITE VS. FLUSH GLAZED

Designs to Suit Your Style

Looking for decorative glass that's traditionally framed? Or maybe a more clean-lined, modern look?

We have you covered with our lip lite and flush glazed glass options. With the lip lite bold frame and smooth finish of flush glazed, we have options to suit any style.

IMPACT-RATED DOORS & GLASS

In the following pages of this guide, these icons indicate the level of security for each door and glass type.



If you're in a hurricane-prone area, fully HVHZ compliant options are available with impact-rated door panels, glass and sills.



Not in a hurricane zone, but looking for added durability for your door? Some options can include impact-rated glass as an added safety feature.






13



Hello options!

6/6 GLASS OPTIONS










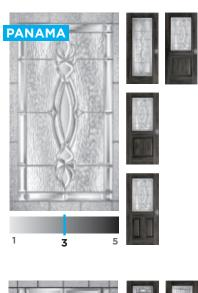


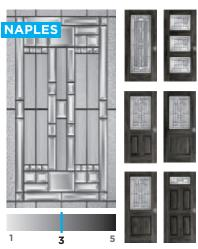
















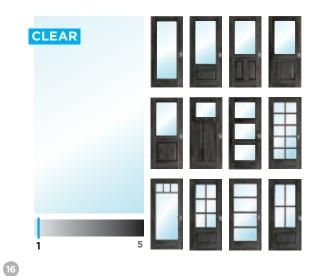






Hello options!

6/8 GLASS OPTIONS





















Hello options!

8/0 GLASS OPTIONS



















GLASS STYLES





6'6*, 6'8 and 8'0



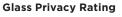
6'8 and 8'0





Cheyenne 1/2 Lite ♥♥

6'6*, 6'8 and 8'0 6'6*, 6'8 and 8'0









6'6*, 6'8 and 8'0



6'6, 6'8 and 8'0 8'0 has 4 Lites



6'8 and 8'0





⊘ IMPACT GLASS













Glass Privacy Rating



6'6*, 6'8 and 8'0



6 Panel 1/2 Lite **♡♡**



Cheyenne 1/2 Lite ♥♥

8'0 only

8'0 only



2 Panel 1/2 Lite **♡♡**

8'0 only



Hollister 3/4 Lite ♥♥

6'8 and 8'0



Full Lite ♥♥ 6'6*, 6'8, 8'0



3/4 Lite **♡ ②** 6'8 and 8'0



1/2 Lite **♥♥**

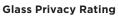
8′0

HVHZ

⊘ IMPACT GLASS









Full Lite ♥♥ 6'6*, 6'8 and 8'0



6 Panel 1/2 Lite **♡♡** 6'6*, 6'8 and 8'0





2 Panel 1/2 Lite **♡♡** 6'6*, 6'8 and 8'0

6'6*, 6'8 and 8'0



Craftsman 🕏

6'8 and 8'0



3 Lite ♥♥

6'6*, 6'8 and 8'0 8'0 has 4 lites



Hollister 3/4 Lite ♥♥

6'8 and 8'0



HVHZ

⊘ IMPACT GLASS

* 6′6 size not available in HVHZ.





6'8,8'0



1/2 Lite 🗸 🗸

6'6*, 6'8, 8'0





All configurations available in clear, chord and pearl.

Impact glass is NOT available in chord.



Full Lite Flush Glazed ♥

6'8 and 8'0



4 Lite Modern Flush Glazed ♥

6'8 and 8'0 8'0 has 5 Lites



Craftsman Grid Flush Glazed ♥

6'8 and 8'0



10 Lite Flush Glazed **⊘**

6'8 and 8'0 8'0 has 12 Lites



3/4 Lite Flush Glazed ♥

6'8 and 8'0



6 Lite Flush Glazed **⊘**

6′8 and 8′0 8′0 has 8 Lites



4 Lite Flush Glazed ♥

6'8 and 8'0



Full Lite 🕏

6'8, 8'0



3/4 Lite 🛇

8′0

▼ IMPACT GLASS





Glass Privacy Rating

1 5



6'6*, 6'8 and 8'0



6'8 and 8'0



Hollister 3/4 Lite ♥♥

8'0 only



3 Lite 🗸 🗸

6'6*, 6'8 and 8'0 8'0 has 4 Lites



HVHZ

⊘ IMPACT GLASS

* 6′6 size not available in HVHZ.



Full Lite ♥♥

3/4 Lite **♡**♥

6'6*, 6'8, 8'0

8'0 only



















6'6*, 6'8, 8'0





5





3/4 Lite **♡**� 8'0 only





1

⊘ IMPACT GLASS

^{* 6′6} size not available in HVHZ.




















Full Lite 🗸

6'6*, 6'8 and 8'0



Full Lite 🗸 🗸

6'6*, 6'8, 8'0



Hollister 3/4 Lite ♥♥

8'0 only



3/4 Lite **♡**♥

8'0 only










⊘ IMPACT GLASS











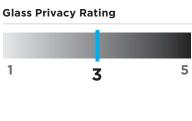








6'6*, 6'8, 8'0









8'0 only

- HVHZ
- **⊘** IMPACT GLASS









Full Lite **⊘ ⊘**

6'6*, 6'8 and 8'0

6'6*, 6'8, 8'0





Hollister 3/4 Lite ♥♥

8'0 only



3/4 Lite **♡**�

8'0 only







HVHZ

1

⊘ IMPACT GLASS



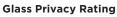


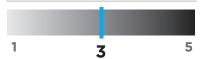














6'6*, 6'8 and 8'0



6'6*, 6'8 and 8'0 8'0 has 4 Lites



Hollister 3/4 Lite ♥♥





Craftsman 🕏

6'8 and 8'0 6'8 and 8'0



Cheyenne 1/2 Lite ♥♥

6'6*, 6'8 and 8'0



6 Panel 1/2 Lite **♡♡**

6'6*, 6'8 and 8'0



2 Panel 1/2 Lite **♥♥**

6'6*, 6'8 and 8'0



HVHZ

⊘ IMPACT GLASS

* 6′6 size not available in HVHZ.



3/4 Lite **♡**♥ 6'6*, 6'8, 8'0 6'8, 8'0





6'6*, 6'8, 8'0



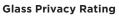
















Cheyenne 1/2 Lite ♥♥

8'0 only



6 Panel 1/2 Lite **♥♥**

8'0 only



2 Panel 1/2 Lite ♥♥

8'0 only



Hollister 3/4 Lite ♥♥

6'8 only



Hollister Oval **♥**♥

6'8 only



HVHZ

⊘ IMPACT GLASS



3/4 Lite **♡**♥

1/2 Lite 🗸

6'8 only

8'0 only




















6'6*, 6'8 and 8'0



Hollister Oval **♥**

6'8 only



Hollister 3/4 Lite ♥♥

6'8 and 8'0



Cheyenne 1/2 Lite ♥♥

6'6*, 6'8 and 8'0



6 Panel 1/2 Lite **♥♥**

6'6*, 6'8 and 8'0



2 Panel 1/2 Lite ♥♥

6'6*, 6'8 and 8'0



Full Lite 🗸 🗸 6'6*, 6'8, 8'0



3/4 Lite **♡**♥ 6'8 and 8'0



1/2 Lite **♡**♥

6'6*, 6'8, 8'0

HVHZ




* 6′6 size not available in HVHZ.




















Hollister Oval **♥♥**

6'8 only



Hollister 3/4 Lite ♥♥

6'8 and 8'0



2 Panel 1/2 Lite **♡♡**

8'0 only



Cheyenne 1/2 Lite ♥♥

8'0 only



6 Panel 1/2 Lite **♡♡**

8'0 only



Full Lite ♥♥



3/4 Lite **♥**♥

6'8 only

8'0 only



⊘ IMPACT GLASS




















6'6*, 6'8 and 8'0



Hollister 3/4 Lite ♥♥



2 Panel 1/2 Lite **♡ ♡**

8'0 only

6'8 and 8'0



Cheyenne 1/2 Lite ♥♥

8'0 only



6 Panel 1/2 Lite **♡♡**

8'0 only



HVHZ

⊘ IMPACT GLASS

* 6′6 size not available in HVHZ.



Full Lite **♥ ♥**



6'6*, 6'8, 8'0

6'8 and 8'0




















Full Lite ♥♥

6'6*, 6'8 and 8'0



6 Panel Small Lite

6'6 and 6'8



3 Lite ♥♥

6'6*, 6'8 and 8'0 8'0 has 4 lites



Craftsman 🕏

6'8 and 8'0



Hollister 3/4 Lite ♥♥

6'8 and 8'0



Cheyenne 1/2 Lite ♥♥

6'6*, 6'8 and 8'0



6 Panel 1/2 Lite ♥♥

6'6*, 6'8 and 8'0



2 Panel 1/2 Lite **♥♥**

6'6*, 6'8 and 8'0



Full Lite 🗸 🗸 6'6*, 6'8, 8'0

3/4 Lite **♡**♥

6'8, and 8'0



1/2 Lite 🗸 🗸

6'6*, 6'8, 8'0

HVHZ

⊘ IMPACT GLASS

* 6′6 size not available in HVHZ.













Glass Privacy Rating





Full Lite

6'6 and 6'8



Hollister 3/4 Lite

6'8 and 8'0



2 Panel 1/2 Lite

8'0 only



Cheyenne 1/2 Lite

8'0 only



6 Panel 1/2 Lite

8'0 only



Full Side Lite

6'6, 6'8, 8'0



3/4 Side Lite

8'0 only






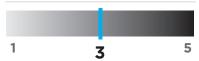














6'6*, 6'8 and 8'0



Full Lite 🗸 🗸

6'6*, 6'8, 8'0



Hollister 3/4 Lite ♥♥

8'0 only



3/4 Lite **♡**�

8'0 only












^{* 6′6} size not available in HVHZ.













Glass Privacy Rating





Full Lite

6'6*, 6'8 and 8'0



Full Lite ♥♥

6'6*, 6'8, 8'0



Hollister 3/4 Lite ♥♥

8'0 only



3/4 Lite **♂**♥

8'0 only



⊘ IMPACT GLASS

* 6′6 size not available in HVHZ.









6'8 and 8'0



6 Panel

6'6, 6'8 and 8'0



Cheyenne

6'6, 6'8 and 8'0



2 Panel

6'6, 6'8 and 8'0



Flush

6'6, 6'8 and 8'0



Full Lite* ♥♥

6'6, 6'8, 8'0

3/4 Lite **♥**♥

8'0 only



⊘ IMPACT GLASS

*Available in Clear for Solid Doors.







HARDWARE STYLES

SELECT



Winchester Keyed Knob in Flat Black



Winchester Keyed Knob in Tumbled White Bronze



Cortina Keyed Lever in Satin Nickel



Cortina Keyed Lever in Bright Chrome



Cortina Keyed Lever in Oil Rubbed Bronze



Cortina Keyed Lever in Flat Black





Hamden Handle Set with Cortina Lever in Satin Nickel



Hamden Handle Set with Cortina Lever in Bright Chrome



Hamden Handle Set with Cortina Lever in Oil Rubbed Bronze



Ares Handle Set with Poseiden Lever in Satin Nickel



Ares Handle Set with Poseiden Lever in Bright Chrome



Ares Handle Set with Poseiden Lever in Oil Rubbed Bronze







Ares Electronic Deadbolt with Poseidon Lever in Satin Nickel



Laramie Electronic Deadbolt with Montrose Lever in Flat Black



Modern 2x10 Sion Lever in Satin Nickel



Cortina Keyed Lever in Bright Chrome



Modern 2x10 Sion Lever in Oil Rubbed Bronze



Modern 2x10 Sion Lever in Flat Black

PRODUCT OFFERINGS: 6/8 SLABS & GLASS

Std Only Not Available w/ Impact Slab or Glass. WBD Available w/ Impact Glass only. HVHZ Available w/ Impact Slab and Glass.					8			1	*		1
	Panel Config	Panel	Element	Chelsea	Georgian	Naples	Focus	Kordella	Rozet	Panama	Cuzco
	6 Panel					Std Only					
	3 Panel Heritage Craftsman		WBD			WBD					
	Flush		HVHZ			HVHZ					
	Hollister Oval				HVHZ				HVHZ	HVHZ	
	2 Panel, 6 Panel, Cheyenne		HVHZ			HVHZ				HVHZ	
FIGS	Hollister		HVHZ		HVHZ	HVHZ		HVHZ	HVHZ	HVHZ	
6/8 CONFIGS	6 Panel Full Light		HVHZ	HVHZ		HVHZ	HVHZ	HVHZ		HVHZ	HVHZ
	VSG - 3/4 Lite										
	VSG - Full Lite										
	Universal SL - 1/2		HVHZ			HVHZ				HVHZ	
	Universal SL - 3/4		HVHZ		HVHZ	HVHZ		HVHZ		HVHZ	
	Universal SL - Full		HVHZ	HVHZ		HVHZ	HVHZ	HVHZ	HVHZ	HVHZ	HVHZ
	VSG - 3/4 SL										
	VSG - Full SL										



		366										
Foster	Basalt	Tangle-wood	Chord	Double Water	Pearl	Craftsman	Traditional	4-Lite Cross		Modern	Miniblind	Clear
				WBD	WBD							Std Only
				HVHZ	HVHZ							Std Only
					HVHZ							HVHZ
		Std Only	HVHZ		HVHZ							HVHZ
HVHZ	HVHZ	Std Only	HVHZ	HVHZ	HVHZ						HVHZ	HVHZ
			Std Only		WBD	Std ONLY 3 Over 1 2 Over 1	Std ONLY 8 Lite	Std ONLY 4 Lite	Std ONLY 6 Lite	Std ONLY 3 Lite		WBD
			Std Only		WBD	Std ONLY 3 Over 1 2 Over 1	Std ONLY 10 Lite	Std ONLY 4 Lite		Std ONLY 4 Lite		WBD
					HVHZ							
			HVHZ		HVHZ							
HVHZ	HVHZ	Std Only	HVHZ	HVHZ	HVHZ						HVHZ	HVHZ
			Std Only		WBD	Std ONLY 2 Over 1	Std ONLY 4 Lite	1 bar in the middle		Std ONLY 3 Lite		WBD
			Std Only		WBD	Std ONLY 2 Over 1	Std ONLY 5 Lite	1 bar in the middle		Std ONLY 4 Lite		WBD

PRODUCT OFFERINGS: 8/0 SLABS & GLASS

Std O	D Available w/ Imp	Impact Slab or Glass. pact Glass only. pact Slab and Glass.			38				*		Ì
	Panel Config	Panel	Element	Chelsea	Georgian	Naples	Focus	Kordella	Rozet	Panama	Cuzco
	6 Panel										
	3 Panel Heritage Craftsman		WBD			WBD					
	Flush		HVHZ			HVHZ					
	Hollister Oval										
	2 Panel, 6 Panel, Cheyenne		HVHZ		HVHZ	HVHZ		HVHZ	HVHZ		
FIGS	Hollister		HVHZ	HVHZ		HVHZ	HVHZ	HVHZ	HVHZ	HVHZ	HVHZ
8/0 CONFIGS	6 Panel Full Light		HVHZ	HVHZ		HVHZ	HVHZ	HVHZ		HVHZ	HVHZ
8/0	VSG - 3/4 Lite										
	VSG - Full Lite										
	Universal SL - 1/2		HVHZ			HVHZ				HVHZ	
	Universal SL - 3/4		HVHZ		HVHZ	HVHZ		HVHZ		HVHZ	
	Universal SL - Full		HVHZ	HVHZ		HVHZ	HVHZ	HVHZ	HVHZ	HVHZ	HVHZ
	VSG - 3/4 SL										
	VSG - Full SL										



		300										
Foster	Basalt	Tangle-wood	Chord	Double Water	Pearl	Craftsman	Traditional	4-Lite Cross		Modern	Miniblind	Clear
				WBD	WBD							Std Only
				HVHZ	HVHZ							Std Only
		Std Only	HVHZ		HVHZ							HVHZ
HVHZ	HVHZ	Std Only	HVHZ	HVHZ	HVHZ						HVHZ	HVHZ
HVHZ	HVHZ		HVHZ	HVHZ	HVHZ						HVHZ	HVHZ
			Std Only		WBD	Std ONLY 3 Over 1 2 Over 1	Std ONLY 10 Lite	Std ONLY 4 Lite	Std ONLY 8 Lite	Std ONLY 4 Lite	Std Only	WBD
			Std Only		WBD	Std ONLY 3 Over 1 2 Over 1	Std ONLY 12 Lite	Std ONLY 4 Lite		Std ONLY 5 Lite	Std Only	WBD
			HVHZ		HVHZ							
			HVHZ	HVHZ	HVHZ						HVHZ	HVHZ
HVHZ	HVHZ	Std Only	HVHZ	HVHZ	HVHZ						HVHZ	HVHZ
			Std Only		WBD	Std ONLY 2 Over 1	Std ONLY 5 Lite	1 bar in the middle	3 Lite	Std ONLY 4 Lite	Std Only	WBD
			Std Only		WBD	Std ONLY 2 Over 1	Std ONLY 6 Lite	1 bar in the middle	4 Lite	Std ONLY 5 Lite	Std Only	WBD







Designed to Order Doors

DELIVERED IN DAYS, NOT WEEKS

Finally, a straightforward and easy way to buy a door. We changed the process to help you get a completely custom door system, on your schedule. No more waiting weeks. No more wrong orders. Just quality doors without the delay. Visit advisar.com to learn more.

It's your time and money. Rely on Advisar to get a beautiful statement that will last for years to come.

Visit advisar.com to get started